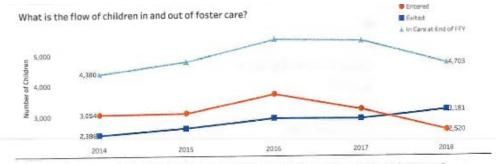
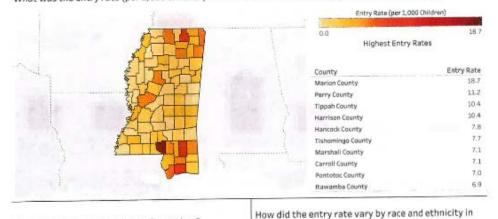


Associate Justice Dawn Beam Mississippi Supreme Court

## Quick Facts – Mississippi's Foster Care



What was the entry rate (per 1,000 children) in FFY 2018 and which counties had the highest rates?



How has the entry rate changed over time?

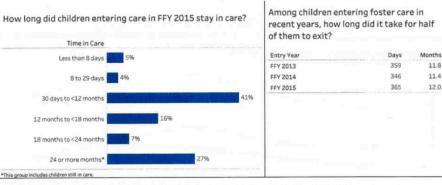


Not for distribution. For informational purposes only.

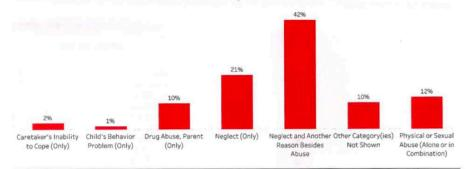
Note: All years are fedoral fiscal years (FFY). Some information may not be available for states with data-quality issues with one or more of their AFCARS files. Counties and race/ethnicity groups with low child populations may have high entry rates. This indicates that the "risk" of entry is high, although the number of children placed may be relatively low.

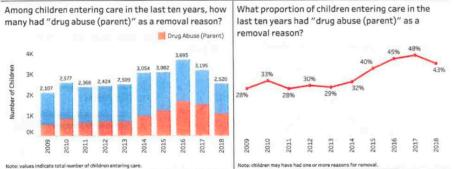
Source: state semi-annual AFCARS Foster care submissions.

Date: September 20, 2019



What were the reasons associated with children's entry into foster care in FFY 2018?





Not for distribution. For informational purposes only.

Note: All years are federal fiscal years (FFY). Some information may not be available for states with data-quality issues with one or more of their AFCARS files. Counties and race/ethnicity groups with low child populations may have high entry rates. This indicates that the "risk" of entry is high, although the number of children placed may be relatively low.

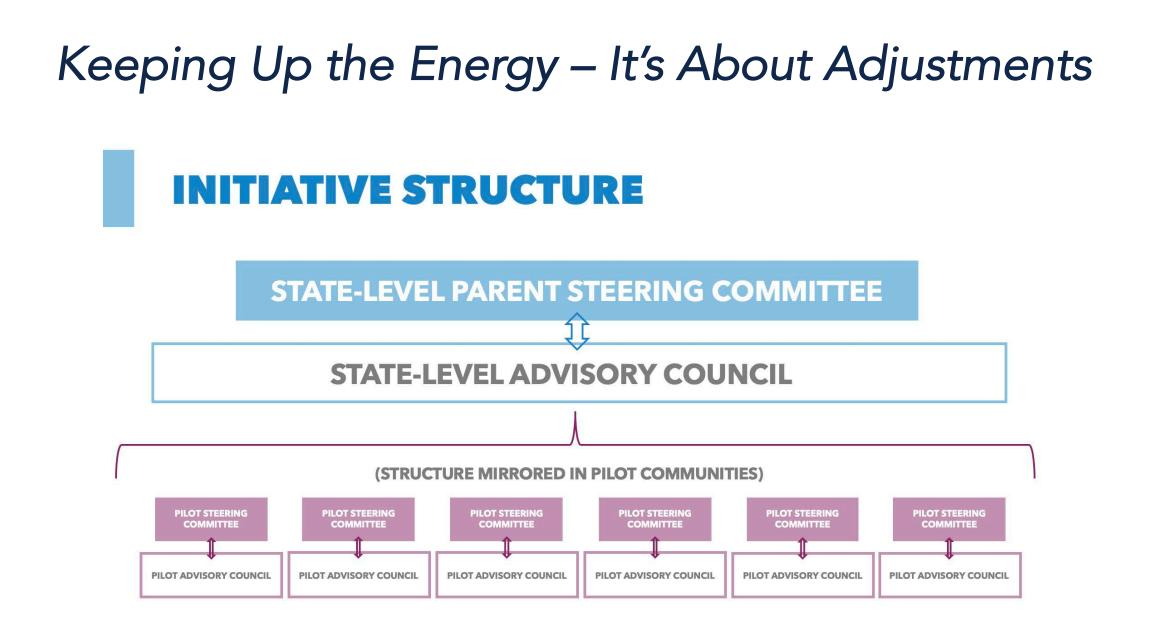
Source: state semi-annual AFCARS foster care submissions Date: September 20, 2019

## Mississippi Family First Initiative



# Getting People to the Table

- Dream meeting June 2018
- Steering Committee meetings June to July 2018
- Kick-off Event July 30, 2018
- SWOT Analysis within each pilot county August to September 2018
- Quarterly meetings





## **OUR VISION**

#### ESTABLISH **SAFE**, **STABLE**, AND **SELF-SUFFICIENT FAMILIES** FOR MISSISSIPPI'S CHILDREN:

### **ONE FAMILY AND ONE COMMUNITY AT A TIME**